Submitted

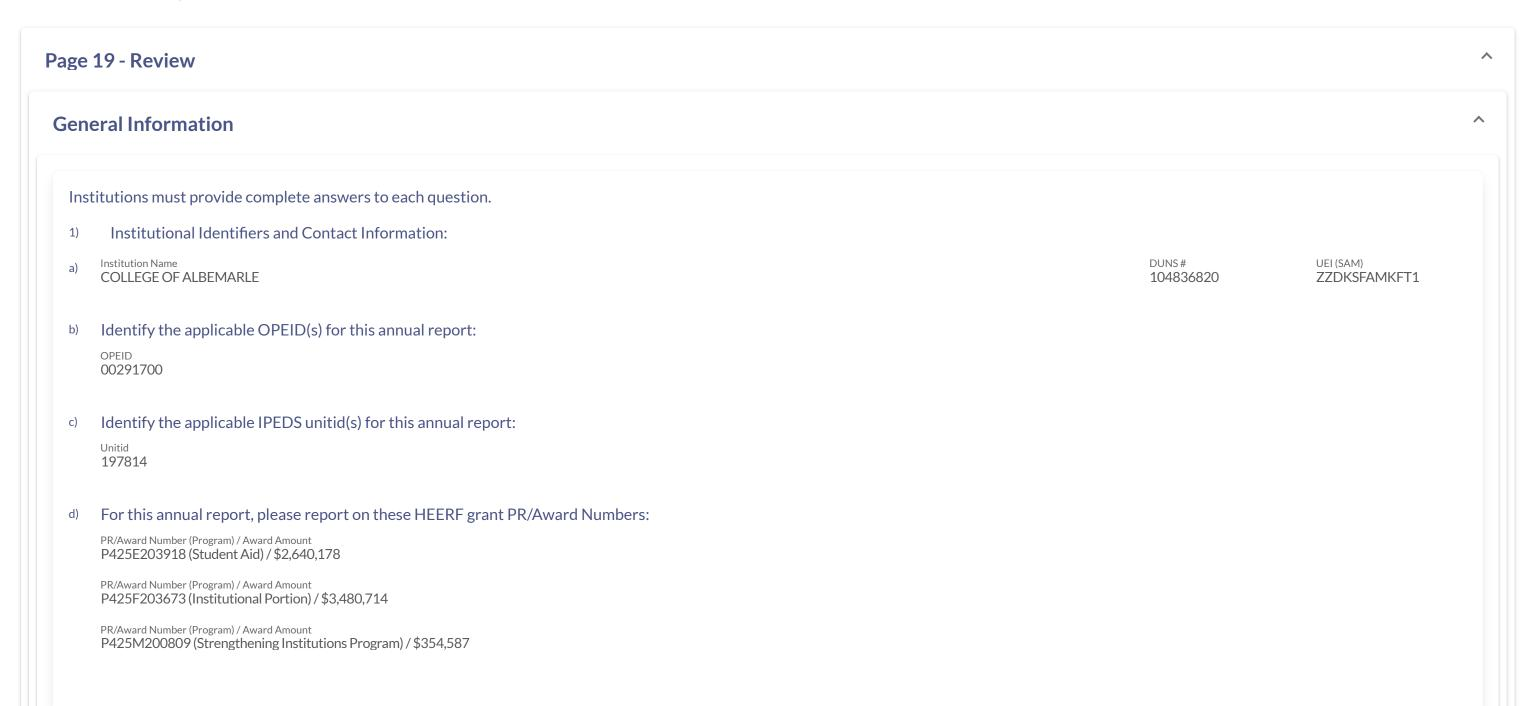


ESF / ESF Reporting / HEER - 104836820 - Year Four - Page 19 - Review

HEER

Recipient Reporting Data Collection - Year Four

Submitted: Godfrey-Dawson, Angie - 6/13/2024, 10:19:44 AM



2) Did you expend all of your HEERF I, II, & III funds available prior to the end of the reporting period, making this your final annual report?



If your institution did not expend all available HEERF grant funds by the end of the reporting period, and will not have any HEERF expenditures to report after the current reporting period (including, for example, because funds have expired), please respond "YES" indicating that this will be your final annual report.

Websites

- 3) Reporting on institution websites:
- a) HEERF quarterly reporting webpage URL:

Quarterly Reporting URL

https://www.albemarle.edu/student-resources/campus-safety-security/updates/

Student and Institutional Portion Reporting: Provide all active website URLs posted by your campus, or by the institution on behalf of your campus(es), as required by the public posting requirement from the May 13, 2021 notice in the Federal Register² for the student and institutional portion including any active URLs that provide archived information.³

https://www.albemarle.edu/wp-content/uploads/cares-grant.pdf

Student and Institutional Portion URL

https://www.albemarle.edu/student-resources/campus-safety-security/updates/cares-grant-student-fund/

Student and Institutional Portion URL

https://www.albemarle.edu/student-resources/campus-safety-security/updates/cares-grant-college-fund/

³Include active landing/portal page(s) for quarterly reporting webpage(s). In addition, report any active quarterly reporting webpage(s) not referenced or linked from landing or portal pages including those that were published prior to quarterly reporting guidance (https://www2.ed.gov/about/offices/list/ope/heerfquarterlyreport2022.pdf)

How Aid Helped

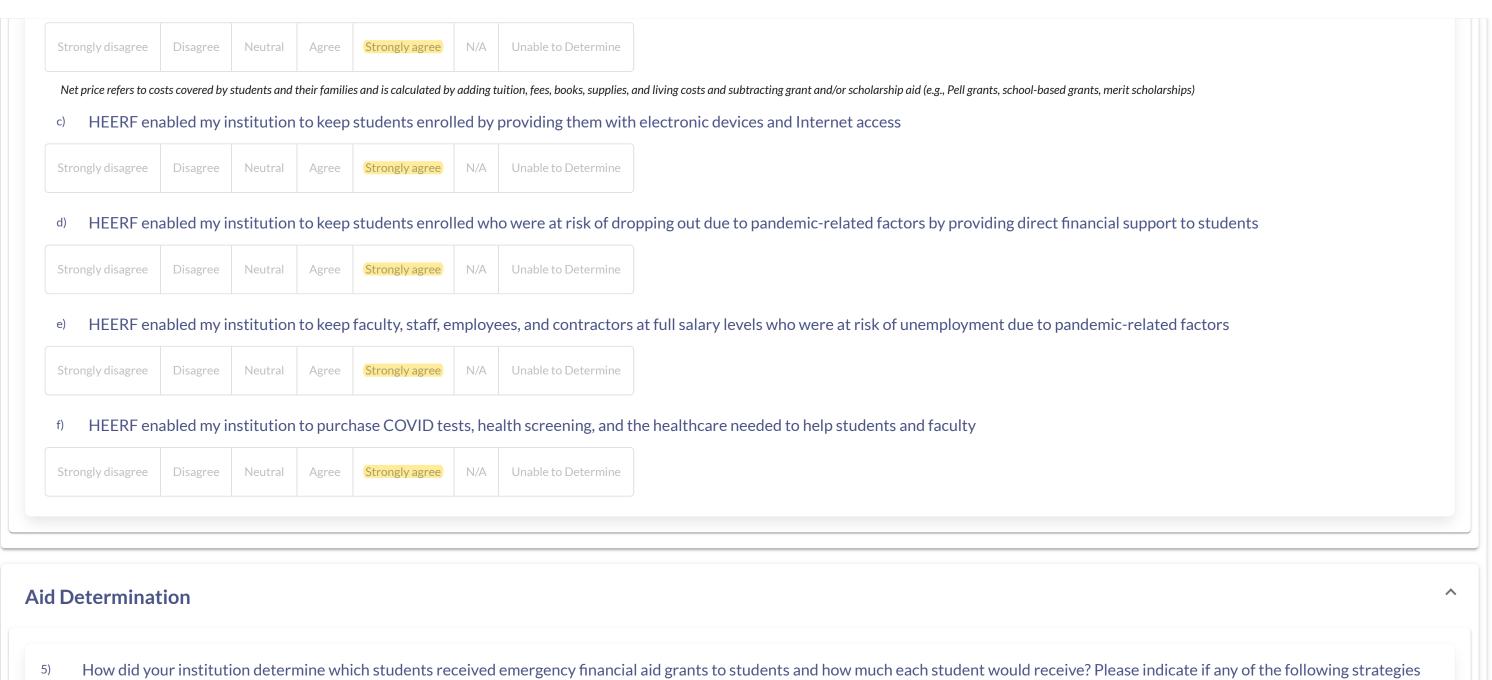
^

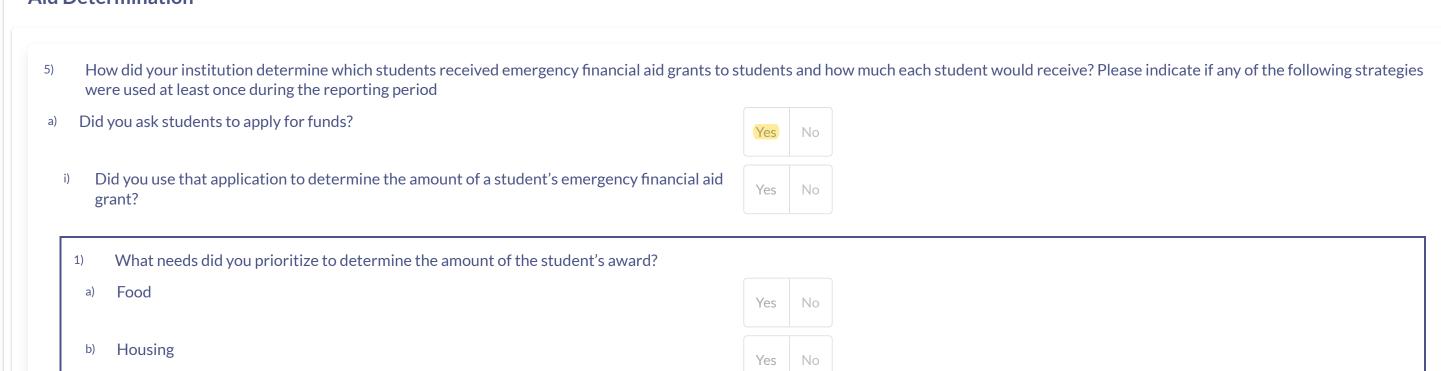
- 4) How has HEERF helped your institution and your students?
- a) HEERF enabled my institution to continue offering planned programs (i.e., programs of study listed in our course catalog) that were at risk of discontinuation due to pandemic-related factors

Strongly disagree	Disagree	Neutral	Agree	Strongly agree	N/A	Unable to Determine	
-------------------	----------	---------	-------	----------------	-----	---------------------	--

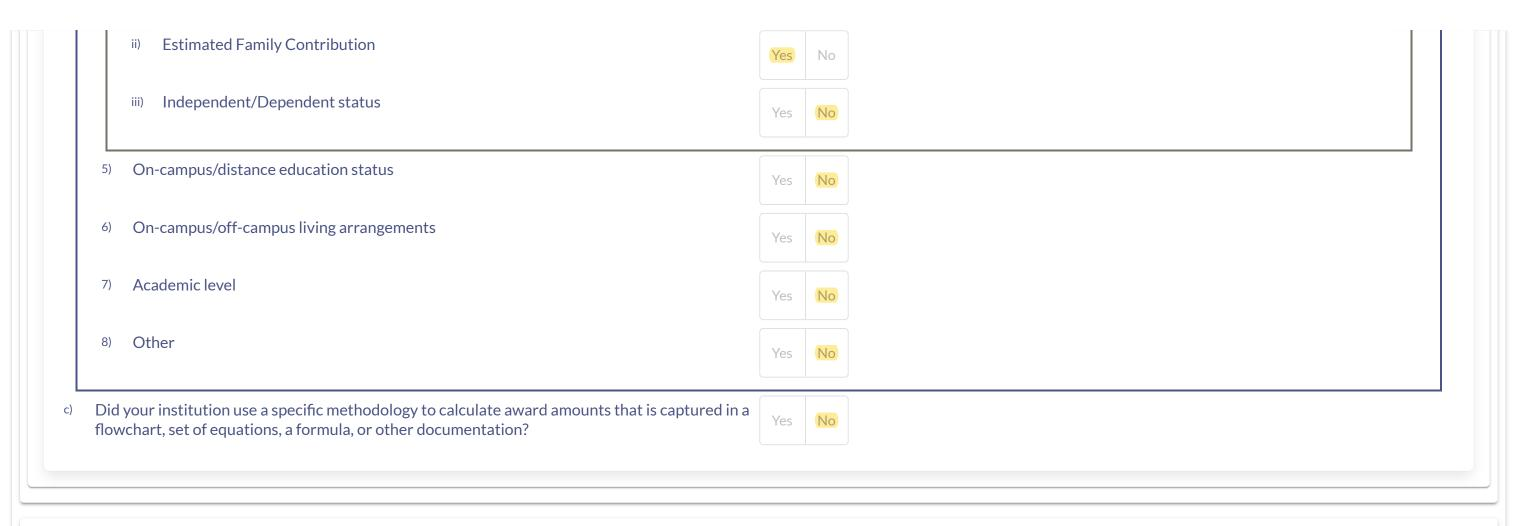
b) HEERF enabled my institution to keep student net prices similar to pre-pandemic levels

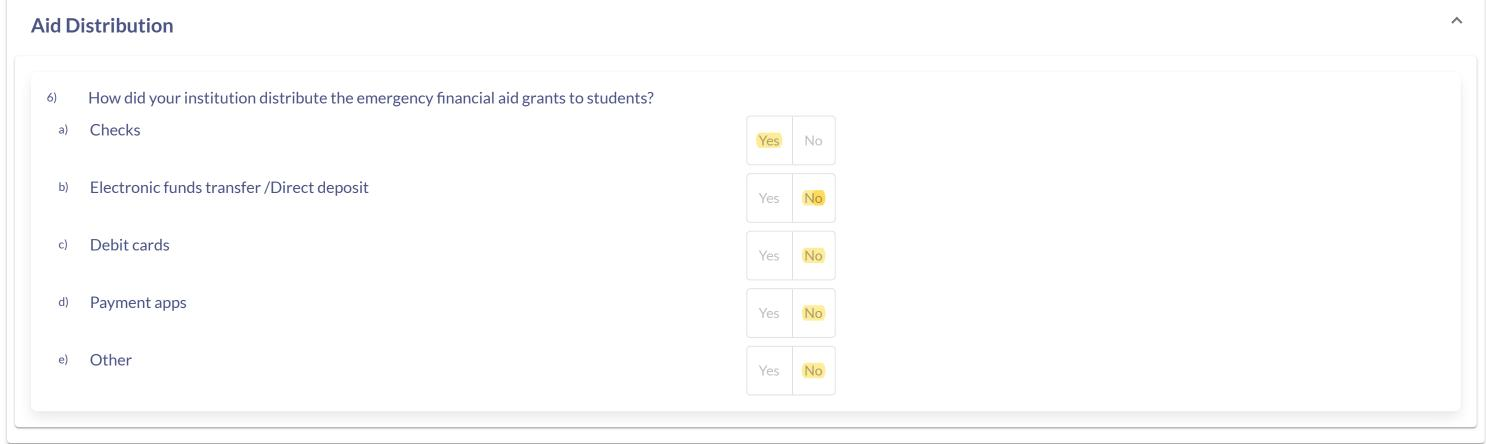
²See https://www.federalregister.gov/d/2021-10196











Emergency Grants - Guidance

7) Did your institution provide any instructions, directions, or guidance to students (e.g., FAQs) about the emergency financial aid grants upon disbursement?



Upload PDF/MS Word document instructions, directions, or guidance. Include screenshots of relevant websites

The grantee has uploaded 1 file(s) in response to this question.

File Name	Size	Last Modified
heerf instructions.pdf	805.6 KB	6/11/2024, 12:40:37 PM

Emergency Grants - Counts, Student, and Institution Funds

^

- What percentage of students received emergency grants and how much did students receive in emergency grants by fund type and student type?

 Note: Institutions must provide complete answers to each question.
- a) Complete the following table:

When IPEDS definitions apply (categories labeled with "(IPEDS categories)" in the form), use the same category for each student that is used to report to IPEDS. For the second and third annual HEERF reports (reporting on calendar years 2021 and 2022 in early 2022 and early 2023 respectively), if a student is not reported to IPEDS, for example because they are not enrolled for credit in courses that could lead to an award, then report that student under "Students not categorized in IPEDS." In the fourth, and fifth annual HEERF reports "Students not categorized in IPEDS" will no longer be an option in the form and institutions will need to track all of their students (regardless of if they would be included in IPEDS enrollment counts) and categorize them using the IPEDS classification methodology

Emergency Financial Aid Grants Awarded to Students: Report only disbursements related to Emergency Financial Aid Grants including using those grants to satisfy outstanding accounts. Any disbursements unrelated to Emergency Financial Aid Grants should not be included in the reported expenditures

	Undergraduate ₆ full-time ₈ Pell grant recipients ₉	Undergraduate ₆ full-time ₈ Non- Pell grant recipients ₁₀	Undergraduate ₆ part-time Pell grant recipients	Undergraduate ₆ part-time Non-Pell grant recipients	Graduate full-time recipients	Graduate part- time recipients	Other ₇	Total
Number of Students How many students were enrolled? (unduplicated count for the reporting period)	Number	Number	Number	Number	Number	Number	Number	Total
	269	931	451	2,152	O	O	4,354	8,157
Number of HEERF Student Recipients - Emergency Grants to Students (unduplicated) How many students received HEERF emergency financial aid grants? (unduplicated across all HEERF sections)	Number	Number	Number	Number	Number	Number	Number	Total
	O	O	O	O	O	O	O	O

	Undergraduate ₆ full-time ₈ Pell grant recipients ₉	Undergraduate ₆ full-time ₈ Non- Pell grant recipients ₁₀	Undergraduate ₆ part-time Pell grant recipients	Undergraduate ₆ part-time Non-Pell grant recipients	Graduate full-time recipients	Graduate part- time recipients	Other ₇	Total
HEERF (a)(1) Student Aid Portion Amount Disbursed What was the amount disbursed directly to students as Emergency Financial Aid Grants?	Amount	Amount	Amount	Amount	Amount	Amount	Amount	Total
	\$ 0.00	\$ 0.00	\$ 0.00	\$ 0.00	\$ 0.00	\$ 0.00	\$ 0.00	\$0.00
HEERF (a)(1) Student Aid Portion Amount Disbursed What was the amount of Emergency Financial Aid Grants applied to satisfy student's outstanding account balance upon receiving affirmative written consent from students to do so? If funds were not used for this purpose, report \$0. Include only amounts that benefited students who directly received Emergency Financial Aid Grants.	Amount	Amount	Amount	Amount	Amount	Amount	Amount	Total
	\$ 0.00	\$ 0.00	\$ 0.00	\$ 0.00	\$ 0.00	\$ 0.00	\$ 0.00	\$0.00
HEERF (a)(1) Institutional Portion Amount Disbursed What was the amount disbursed directly to students as Emergency Financial Aid Grants?	Amount	Amount	Amount	Amount	Amount	Amount	Amount	Total
	\$ 0.00	\$ 0.00	\$ 0.00	\$ 0.00	\$ 0.00	\$ 0.00	\$ 0.00	\$0.00
HEERF (a)(1) Institutional Portion Amount Disbursed What was the amount of Emergency Financial Aid Grants applied to satisfy student's outstanding account balances upon receiving affirmative written consent from students to do so? If funds were not used for this purpose, report \$0. Include only amounts that benefited students who directly received Emergency Financial Aid Grants. If funds were used to discharge account balances as lost revenue using institutional funds without affirmative written consent, do not report here, report in 9b as unpaid student accounts receivable or other student account debts.	Amount	Amount	Amount	Amount	Amount	Amount	Amount	Total
	\$ 0.00	\$ 0.00	\$ 0.00	\$ 0.00	\$ 0.00	\$ 0.00	\$ 0.00	\$0.00

 $^{^6\}mathrm{For}$ students in both undergraduate and graduate categories, classify as a graduate student.

 $^{^{7}} Students\ that\ are\ not\ considered\ undergraduate\ or\ graduate\ students, for\ example, non-credit\ students.$

 $^{^8 \}mbox{For students}$ who had multiple enrollment intensities, classify as full-time.

 $^{^9}$ Designate the student as a Pell grant recipient if the student was a Pell grant recipient at any time within the applicable reporting period.

Emergency Grants - (a)(2), (a)(3), and (a)(4) Funds

- What percentage of students received emergency grants and how much did students receive in emergency grants by fund type and student type?

 Note: Institutions must provide complete answers to each question.
- a) Complete the following table:

When IPEDS definitions apply (categories labeled with "(IPEDS categories)" in the form), use the same category for each student that is used to report to IPEDS. For the second and third annual HEERF reports (reporting on calendar years 2021 and 2022 in early 2023 and early 2023 respectively), if a student is not reported to IPEDS, for example because they are not enrolled for credit in courses that could lead to an award, then report that students not categorized in IPEDS." In the fourth, and fifth annual HEERF reports "Students not categorized in IPEDS" will no longer be an option in the form and institutions will need to track all of their students (regardless of if they would be included in IPEDS enrollment counts) and categorize them using the IPEDS classification methodology

Emergency Financial Aid Grants Awarded to Students: Report only disbursements related to Emergency Financial Aid Grants including using those grants to satisfy outstanding accounts. Any disbursements unrelated to Emergency Financial Aid Grants should not be included in the reported expenditures

	Undergraduate ₆ full-time ₈ Pell grant recipients ₉	Undergraduate ₆ full-time ₈ Non- Pell grant recipients ₁₀	Undergraduate ₆ part-time Pell grant recipients	Undergraduate ₆ part-time Non- Pell grant recipients	Graduate full-time recipients	Graduate part- time recipients	Other ₇	Total
HEERF (a)(2) Amount Disbursed (HBCUs, TCCUs, MSIs, and SIP) What was the amount disbursed directly to students as Emergency Financial Aid Grants? If funds were not used for this purpose, report \$0.	Amount	Amount	Amount	Amount	Amount	Amount	Amount	Total
	\$ 0.00	\$ 0.00	\$ 0.00	\$ 0.00	\$ 0.00	\$0.00	\$ 0.00	\$0.00
HEERF (a)(2) Amount Disbursed (HBCUs, TCCUs, MSIs, and SIP) What was the amount of Emergency Financial Aid Grants applied to satisfy student's outstanding account balances upon receiving affirmative written consent from students to do so? If funds were not used for this purpose, report \$0. Include only amounts that benefited students who directly received Emergency Financial Aid Grants. If funds were used to discharge account balances as lost revenue using institutional funds without affirmative written consent, do not report here, report in 9b as unpaid student accounts receivable or other student account debts.	Amount	Amount	Amount	Amount	Amount	Amount	Amount	Total
	\$ 0.00	\$ 0.00	\$ 0.00	\$ 0.00	\$ 0.00	\$ 0.00	\$ 0.00	\$0.00

 $^{^6}$ For students in both undergraduate and graduate categories, classify as a graduate student.

⁷Students that are not considered undergraduate or graduate students, for example, non-credit students.

 $^{^{8}}$ For students who had multiple enrollment intensities, classify as full-time.

Emergency Grants - Min/Max, Calculated Totals, and Averages

- What percentage of students received emergency grants and how much did students receive in emergency grants by fund type and student type?

 Note: Institutions must provide complete answers to each question.
- a) Complete the following table:

When IPEDS definitions apply (categories labeled with "(IPEDS categories)" in the form), use the same category for each student that is used to report to IPEDS. For the second and third annual HEERF reports (reporting on calendar years 2021 and 2022 in early 2022 and early 2023 respectively), if a student is not reported to IPEDS, for example because they are not enrolled for credit in courses that could lead to an award, then report that student under "Students not categorized in IPEDS." In the third, fourth, and fifth annual HEERF reports "Students not categorized in IPEDS" will no longer be an option in the form and institutions will need to track all of their students (regardless of if they would be included in IPEDS enrollment counts) and categorize them using the IPEDS classification methodology

Emergency Financial Aid Grants Awarded to Students: Report only disbursements related to Emergency Financial Aid Grants including using those grants to satisfy outstanding accounts. Any disbursements unrelated to Emergency Financial Aid Grants should not be included in the reported expenditures

	Undergraduate ₆ full-time ₈ Pell grant recipients ₉	Undergraduate ₆ full-time ₈ Non- Pell grant recipients ₁₀	Undergraduate ₆ part-time Pell grant recipients	Undergraduate ₆ part-time Non-Pell grant recipients	Graduate full-time recipients	Graduate part- time recipients	Other ₇	Total
Minimum and maximum award Minimum (non-zero amount) combined (combined across HEERF funds) amount awarded to any one student who received any HEERF funds.	Amount \$ 0.00	Amount \$ 0.00	Amount \$ 0.00	Amount \$ 0.00	Amount \$0.00	Amount \$ 0.00	Amount \$ 0.00	Overall Minimum
Minimum and maximum award Maximum combined (combined across HEERF funds) amount awarded to any one student who received any HEERF funds.	Amount \$ 0.00	Amount \$ 0.00	Amount \$ 0.00	Amount \$ 0.00	Amount \$0.00	Amount \$ 0.00	Amount \$ 0.00	Overall Maximum \$0.00
HEERF Amount of Grants Disbursed What was the amount of grants disbursed to students through all HEERF funds?	Amount \$0.00	Amount \$0.00	Amount \$0.00	Amount \$0.00	Amount \$0.00	Amount \$0.00	Amount \$0.00	Total \$0.00
Average HEERF Amount Awarded Among students who received HEERF emergency financial aid grants, what was the average award amount per student?	∆ mount	∆mount	∆ mount	∆mount	∆mount	∆mount	∆mount	Total \$0.00

 $^{^6}$ For students in both undergraduate and graduate categories, classify as a graduate student.

⁹Designate the student as a Pell grant recipient if the student was a Pell grant recipient at any time within the applicable reporting period.

¹⁰Includes non-FAFSA filers.

¹³Do NOT include funds from the Institutional Resilience and Expanded Postsecondary Opportunity (IREPO) funds as part of this annual performance report.

udents that are not considered undergraduate or graduate students, for example, non-credit students.	
r students who had multiple enrollment intensities, classify as full-time.	
esignate the student as a Pell grant recipient if the student was a Pell grant recipient at any time within the applicable reporting period.	
ncludes non-FAFSA filers.	
ergency Grants - Title IV	^
What percentage of students received emergency grants and how much did students receive in emergency grants by fund type and student type? Note: Institutions must provide complete answers to each question.	

b) Among the students enrolled in your institution, how many were NOT Title IV eligible throughout their enrollment during the reporting period?

6,818

Based on the Department's Final Regulations issued on May 14, 2021 (86 FR 26608, available at https://www.federalregister.gov/d/2021-10190), students are not required to be eligible for Title IV student financial aid in order to receive HEERF emergency financial aid grants. Title IV eligibility for this question is based on the number of students for whom the institution has received an Institutional Student Information Record (ISIR) plus the number of students who completed any alternative form developed by the institution. In reporting these data, students should be classified as Title IV eligible if they were determined to be Title IV eligible at any point during the reporting period.

- The percentage of students enrolled in your institution who were NOT Title IV eligible throughout their enrollment during the reporting period is Percentage of Enrolled Students Not Eligible 83.58%
- Among students who received emergency financial aid grants, how many were NOT Title IV eligible throughout their enrollment during the reporting period?

 Students Not Eligible Who Received Grants
- i) The percentage of students who received emergency financial aid grants who were not Title IV eligible throughout their enrollment during the reporting period is Percentage of Students Not Eligible Who Received Grants 0.00%

Emergency Grants - Race/Ethnicity

What percentage of students received emergency grants and how much did students receive in emergency grants by fund type and student type?

Note: Institutions must provide complete answers to each question.

d) What number of students were enrolled, what number received emergency grants, and how much grant aid did the students receive by IPEDS race/ethnicity categories?

Race/Ethnicity (IPEDS categories)	Enrolled student count (unduplicated)	Number of students who received at least one Emergency Financial Aid Grant (unduplicated)	What was the total amount of Emergency Financial Aid Grants disbursed to students through all HEERF funds?	Average HEERF Amount Awarded
American Indian or Alaska Native	Count 59	Number O	Amount \$0.00	Λ
Asian	Count 56	Number O	Amount \$ 0.00	Λ
Black or African American	Count 1,249	Number O	Amount \$ 0.00	Amaiint
Hispanic/Latino	Count 345	Number O	Amount \$ 0.00	Amaiint
Native Hawaiian or Other Pacific Islander	Count 11	Number O	Amount \$ 0.00	Amount
White	Count 5,464	Number O	Amount \$ 0.00	Amount
Two or more races	Count 175	Number O	Amount \$ 0.00	Amount
Race/ethnicity unknown	Count 659	Number O	Amount \$ 0.00	Amount
Nonresident alien	Count 139	Number O	Amount \$ 0.00	∆ mount
Students not categorized in IPEDS	Count O	Number O	Amount \$ 0.00	Amount

- What percentage of students received emergency grants and how much did students receive in emergency grants by fund type and student type?

 Note: Institutions must provide complete answers to each question.
- e) What number of students were enrolled, what number received emergency grants, and how much grant aid did the students receive by IPEDS gender categories?

Gender/Age (IPEDS categories)	Enrolled student count (unduplicated)	Number of students who received at least one Emergency Financial Aid Grant (unduplicated)	What was the total amount of grants disbursed to students through all HEERF funds?	Average HEERF Amount Awarded
Men	Count 3,774	Number O	Amount \$ 0.00	Amount
Women	Count 4,372	Number O	Amount \$ 0.00	Amount
Students not categorized in IPEDS	Count 11	Number O	Amount \$ 0.00	Amount

What number of students were enrolled, what number received emergency grants and how much grant aid did the students receive by IPEDS age categories?

Institutions should follow IPEDS Fall enrollment guidelines (https://nces.ed.gov/ipeds/use-the-data/survey-components/8/fall-enrollment) for when to capture a student's age. For example, institutions operating on a traditional academic year calendar (semester, trimester, quarter, or 4-1-4) report Fall enrollment as of the institution's official fall reporting date or October 15. Institutions operating on a calendar that differs by program or that enrolls students on a continuous basis (referred to as program reporters) report Fall enrollment as students enrolled any time during the period August 1 and October 31.

Ages 25 and older	Count 4,396	Number O	Amount \$ 0.00	Amount
Ages 24 and younger	Count 3,761	Number O	Amount \$ 0.00	Amount
Age not available in administrative records (e.g., IPEDS, FAFSA, etc.)	Count O	Number O	Amount \$ 0.00	Amount

Institutional Expenditures

Institutional expenditures		
Provide the total amount of HEERF funds	expended during the reporting period on each of the following cate	egories:
Providing additional Emergency Financial	Aid Grants to students.	
Amount in (a)(1) institutional dollars \$0.00	Amount in (a)(2) dollars, if applicable $\$0.00$	Amount in (a)(3) dollars, if applicable $\$0.00$
Explanatory Notes N/A		
Using Emergency Financial Aid Grants to c	over student outstanding account balances for costs such as debt	forgiveness, room, board, tuition, or fees.
Amount in (a)(1) institutional dollars $\$0.00$	Amount in (a)(2) dollars, if applicable \$0.00	Amount in (a)(3) dollars, if applicable \$0.00
Explanatory Notes N/A		
Indirect cost recovery/facilities and admini	Amount in (a)(2) dollars, if applicable	Amount in (a)(3) dollars, if applicable
\$ 0.00	\$ 0.00	\$ 0.00
Explanatory Notes N/A		
Covering the cost of providing additional to	echnology hardware to students, such as laptops or tablets, or cove	ering the added cost of technology fees.
Amount in (a)(1) institutional dollars \$38,498.59	Amount in (a)(2) dollars, if applicable $$0.00$	Amount in (a)(3) dollars, if applicable \$0.00
Explanatory Notes Dolphin Den, Student Lounge Media, Aviso, Pro	jector	
Providing or subsidizing the costs of high-s	peed internet to students or faculty to transition to an online envi	ronment.
Amount in (a)(1) institutional dollars \$ 480.12	Amount in (a)(2) dollars, if applicable \$0.00	Amount in (a)(3) dollars, if applicable \$0.00

Explanatory Notes Hot spots		
·		nt per room; subsidizing housing costs to reduce housing density; paying for hotels o need to leave campus early due to coronavirus infections or campus interruptions.
Amount in (a)(1) institutional dollars $\$0.00$	Amount in (a)(2) dollars, if applicable $$0.00$	Amount in (a)(3) dollars, if applicable $$0.00$
Explanatory Notes N/A		
Subsidizing food service to reduce density	in eating facilities, to provide pre-packaged meals, or to add ho	urs to food service operations to accommodate social distancing.
Amount in (a)(1) institutional dollars \$ 0.00	Amount in (a)(2) dollars, if applicable $$0.00$	Amount in (a)(3) dollars, if applicable \$ 0.00
Explanatory Notes N/A		
Costs related to operating additional class	sections to enable social distancing, such as those for hiring mo	ore instructors and increasing campus hours of operations.
Amount in (a)(1) institutional dollars \$ 0.00	Amount in (a)(2) dollars, if applicable \$ 0.00	Amount in (a)(3) dollars, if applicable $$0.00$
Explanatory Notes N/A		
Specifically, IHEs that received HEERF (a)(2) grant funds now	signed into law by President Biden on March 15, 2022, expanded the allowable uses of fun may expend them on the acquisition of real property, renovations, or construction related intees must receive approval for the project from the Department.	ds for IHEs that received funds under the HEERF (a)(2) programs (ALN 84.425J; T84.425K; 84.425L; 84.425M). to preventing, preparing for, and responding to the coronavirus. Before commencing any renovations, construction, or real
Explanatory Notes N/A		

Purchasing, leasing, or renting additional ins during a single class period and to provide ti		ent or computers) to reduce the number of students sharing equipment or supplies
Amount in (a)(1) institutional dollars \$303,408.17	Amount in (a)(2) dollars, if applicable $\$ 0.00$	Amount in (a)(3) dollars, if applicable $$0.00$
Explanatory Notes AVI Safety Wire, Power Wave Welding, Classroo	m Multimedia, Installation and Materials	
Purchasing faculty and staff training in onlin	e instruction; or paying additional funds to staff who are provid	ling training in addition to their regular job responsibilities.
Amount in (a)(1) institutional dollars $\$7,\!342.29$	Amount in (a)(2) dollars, if applicable $$0.00$	Amount in (a)(3) dollars, if applicable $$0.00$
Explanatory Notes Faculty, Training		
Purchasing, leasing, or renting additional equetc.	uipment or software to enable distance learning, or upgrading c	campus wi-fi access or extending open networks to parking lots or public spaces,
Amount in (a)(1) institutional dollars \$ 1,015,423.72	Amount in (a)(2) dollars, if applicable \$ 0.00	Amount in (a)(3) dollars, if applicable $$0.00$
Explanatory Notes Cell Coverage, Multimedia, Computer Upgrades,	Simple Syllabus, Sigle Sign On, Advantage	
	nonitor and suppress coronavirus in accordance with public hea ent that campus safety and operations were not evidence-based, describe those activities i	
Amount in (a)(1) institutional dollars $$11,800.00$	Amount in (a)(2) dollars, if applicable \$ 0.00	Amount in (a)(3) dollars, if applicable \$ 0.00
Explanatory Notes Water Fountains		

Conducting direct outreach to financial aid applicants about the opportunity to receive a financial aid adjustment due to the recent unemployment of a family member or independent student, or other circumstances, described in section 479A of the Higher Education Act of 1965.

Amount in (a)(1) institutional dollars \$0.00

Amount in (a)(2) dollars, if applicable \$ 0.00

Amount in (a)(3) dollars, if applicable \$0.00

Explanatory Notes N/A			11
Replacing lost revenue from all sources. Please see the Department's HEERF Lost Revenue FAQs (March 19, 2021) for m	ore information regarding what may be appropriately included in an estime	ate of lost revenue.	
Amount in (a)(1) institutional dollars $$0.00$	Amount in (a)(2) dollars, if applicable \$ 0.00	Amount in (a)(3) dollars, if applicable \$ 0.00	
Explanatory Notes N/A			
Other Uses of (a)(1) Institutional Portion funds.			
Amount in (a)(1) institutional dollars \$ 1,412.78			
Explanatory Notes Shipping, Text Books, Purchase Card			
Other uses of (a)(2) or (a)(3) funds, if applicable.			
	Amount in (a)(2) dollars, if applicable \$ 0.00	Amount in (a)(3) dollars, if applicable $\$ 0.00$	
Explanatory Notes N/A			
Annual Institutional Expenditures for each Program			
Amount in (a)(1) institutional dollars \$1,378,365.67	Amount in (a)(2) dollars, if applicable \$0.00	Amount in (a)(3) dollars, if applicable \$0.00	
Total of Institutional Annual Expenditures Amount in all institutional dollars \$1,378,365.67			

b) Estimate how much of the lost revenue reported above came from revenue lost from each of the following sources:

These categories are the categories described in Question 3 of the HEERF Lost Revenue FAQs (March 19, 2021, available at https://www2.ed.gov/about/offices/list/ope/heerflostrevenuefaqs.pdf).

Academic Resources

Estimated Amount \$ 0.00

Unpaid student accounts receivable or other student account debts (including tuition, fees, and institutional charges)

Estimated Amount \$ 0.00

Room and board

Estimated Amount \$ 0.00

Enrollment declines, including reduced tuition, fees, and institutional charges

Estimated Amount \$ 0.00

Supported research

Estimated Amount \$ 0.00

Summer terms and camps

Estimated Amount \$0.00

Auxiliary services sources

Estimated Amount \$ 0.00

Cancelled ancillary events

Estimated Amount \$ 0.00

Disruption of food service

Estimated Amount \$ 0.00

Dormitory services

Estimated Amount \$0.00

Childcare services

Estimated Amount \$ 0.00

Use of facilities or venues, including external events such as weddings, receptions, or conferences (other than facilities associated with sectarian instruction or religious worship)

Estimated Amount \$ 0.00

Bookstore revenue

Estimated Amount \$ 0.00

Parking revenue

Estimated Amount \$ 0.00

Lease revenue

Estimated Amount \$ 0.00

Royalties

Estimated Amount \$0.00

Other operating revenue

Estimated Amount \$ 0.00

Total (a)(1) lost revenue funds

Total (a)(2) lost revenue funds

Total (a)(3) lost revenue funds

TOTAL LOST REVENUE HEERF

\$0.00

\$0.00

\$0.00

\$0.00

Estimated amounts need to sum to amounts reported in 9a

Briefly describe the "other operating revenue" reported above: Brief description **Enrollment - Academic** \wedge Provide the unduplicated count of students who were enrolled at least once as a degree/certificate seeking student within the reporting period and their enrollment status at the end reporting period. The three statuses (completed, withdrawn, and still enrolled) need to add up to the total number of students enrolled. Enrollment status for all degree/certificate-seeking students for the current reporting period \wedge Complete the following table for the applicable reporting period

	Number of degree/certificate seeking students	Number of degree/certificate seeking students who completed a program at your institution during the reporting period	Number of degree/certificate seeking students who did not complete during the reporting period but were still enrolled at your institution (i.e., last enrollment record at the end of the reporting period is not a withdraw record)	Number of degree/certificate seeking students who did not complete and withdrew from your institution (i.e., no completion record during the reporting period and the last enrollment record at the end of the reporting period is a withdraw record)
Academic level UNDERGRADUATE STUDENTS For students in both undergraduate and graduate categories, classify as a graduate student	Number	Number	Number	Number
	1,878	400	852	626
Academic level GRADUATE STUDENTS For students in both undergraduate and graduate categories, classify as a graduate student	Number	Number	Number	Number
	O	O	O	0
Pell grant status (undergraduates only) PELL GRANT RECIPIENTS Designate the student as a Pell grant recipient if the student was a Pell grant recipient at any time within the applicable reporting period	Number	Number	Number	Number
	701	132	331	238
Pell grant status (undergraduates only) NON-PELL GRANT RECIPIENTS				

	Number of degree/certificate seeking students	Number of degree/certificate seeking students who completed a program at your institution during the reporting period	Number of degree/certificate seeking students who did not complete during the reporting period but were still enrolled at your institution (i.e., last enrollment record at the end of the reporting period is not a withdraw record)	Number of degree/certificate seeking students who did not complete and withdrew from your institution (i.e., no completion record during the reporting period and the last enrollment record at the end of the reporting period is a withdraw record)
Designate the student as a Pell grant recipient if the student was a Pell grant recipient at any time within the applicable reporting period	Number	Number	Number	Number
	1,177	268	521	388
Enrollment intensity PART-TIME For students who had multiple enrollment intensities, classify as full-time	Number	Number	Number	Number
	1,238	209	494	535
Enrollment intensity FULL-TIME For students who had multiple enrollment intensities, classify as full-time	Number	Number	Number	Number
	640	191	358	91

Enrollment - Race

Provide the unduplicated count of students who were enrolled at least once as a degree/certificate seeking student within the reporting period and their enrollment status at the end reporting period. The three statuses (completed, withdrawn, and still enrolled) need to add up to the total number of students enrolled.

Enrollment status for all degree/certificate-seeking students for the current reporting period

a) Complete the following table for the applicable reporting period

	Number of degree/certificate seeking students	Number of degree/certificate seeking students who completed a program at your institution during the reporting period	Number of degree/certificate seeking students who did not complete during the reporting period but were still enrolled at your institution (i.e., last enrollment record at the end of the reporting period is not a withdraw record)	Number of degree/certificate seeking students who did not complete and withdrew from your institution (i.e., no completion record during the reporting period and the last enrollment record at the end of the reporting period is a withdraw record)
Race/ethnicity (IPEDS categories) AMERICAN INDIAN OR ALASKA NATIVE	Number	Number	Number	Number
	10	2	1	7
Race/ethnicity (IPEDS categories) ASIAN	Number	Number	Number	Number
	14	5	3	6
Race/ethnicity (IPEDS categories) BLACK OR AFRICAN AMERICAN	Number	Number	Number	Number
	299	68	103	128
Race/ethnicity (IPEDS categories) HISPANIC/LATINO	Number	Number	Number	Number
	142	26	70	46
Race/ethnicity (IPEDS categories) NATIVE HAWAIIAN OR OTHER PACIFIC ISLANDER	Number	Number	Number	Number
	4	2	1	1
Race/ethnicity (IPEDS categories) WHITE	Number	Number	Number	Number
	1,145	260	517	368
Race/ethnicity (IPEDS categories) TWO OR MORE RACES	Number	Number	Number	Number
	66	11	30	25
Race/ethnicity (IPEDS categories) RACE/ETHNICITY UNKNOWN	Number	Number	Number	Number
	70	11	39	20
Race/ethnicity (IPEDS categories) NONRESIDENT ALIEN	Number	Number	Number	Number
	128	15	88	25

Enrollment - Gender/Age

Provide the unduplicated count of students who were enrolled at least once as a degree/certificate seeking student within the reporting period and their enrollment status at the end reporting period. The three statuses (completed, withdrawn, and still enrolled) need to add up to the total number of students enrolled.

Enrollment status for all degree/certificate-seeking students for the current reporting period

a) Complete the following table for the applicable reporting period

	Number of degree/certificate seeking students	Number of degree/certificate seeking students who completed a program at your institution during the reporting period	Number of degree/certificate seeking students who did not complete during the reporting period but were still enrolled at your institution (i.e., last enrollment record at the end of the reporting period is not a withdraw record)	Number of degree/certificate seeking students who did not complete and withdrew from your institution (i.e., no completion record during the reporting period and the last enrollment record at the end of the reporting period is a withdraw record)
Gender (IPEDS categories) WOMEN	Number	Number	Number	Number
	1,244	228	591	425
Gender (IPEDS categories) MEN	Number	Number	Number	Number
	634	172	261	201
Age (IPEDS categories) AGES 25 AND OLDER	Number	Number	Number	Number
	769	171	331	267
Age (IPEDS categories) AGES 24 AND YOUNGER	Number	Number	Number	Number
	1,109	229	521	359

	Number of degree/certificate seeking students	Number of degree/certificate seeking students who completed a program at your institution during the reporting period	Number of degree/certificate seeking students who did not complete during the reporting period but were still enrolled at your institution (i.e., last enrollment record at the end of the reporting period is not a withdraw record)	Number of degree/certificate seeking students who did not complete and withdrew from your institution (i.e., no completion record during the reporting period and the last enrollment record at the end of the reporting period is a withdraw record)
Age (IPEDS categories) AGE NOT AVAILABLE IN ADMINISTRATIVE RECORDS (E.G., IPEDS, FAFSA, ETC.)	Number	Number	Number	Number
	O	O	O	O

FTE Positions

Provide the number of full-time equivalent (FTE) positions as of the listed reporting dates by IPEDS categories. (The number of FTE positions includes all staff regardless of whether the position is funded by Federal, State, local, or other funds—including instructional and non-instructional staff and contractors—and equals the sum of the number of full-time positions plus the full-time equivalent of the number of part-time positions).

Instructional Staff

An occupational category that is comprised of staff who are either: 1) Primarily Instruction or 2) Instruction at the institution.

Full-time equivalent (FTE) positions as of November 1, 2023

138

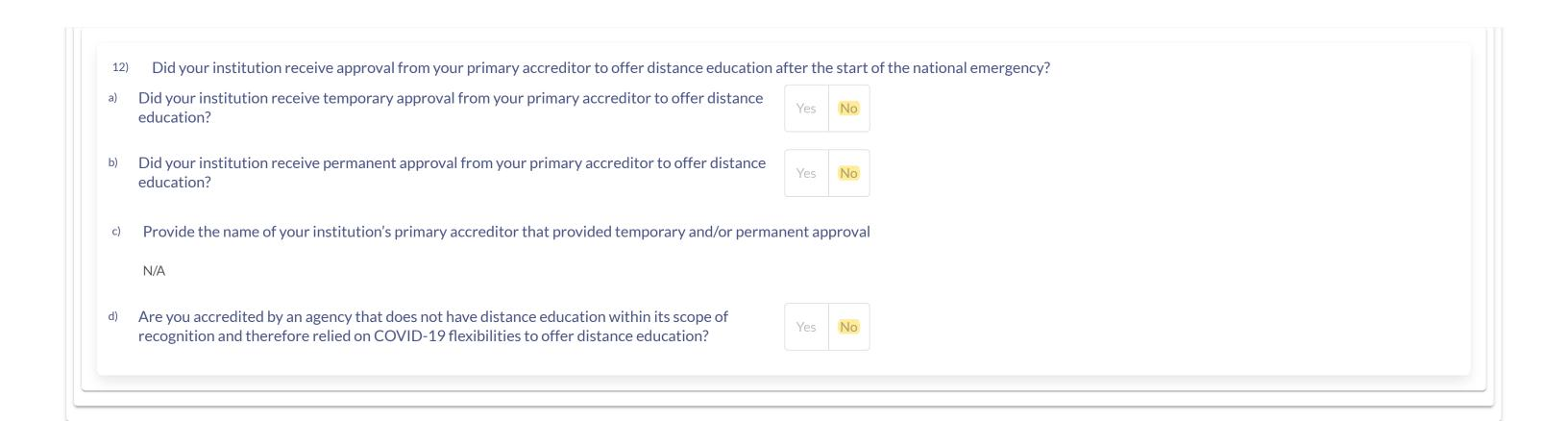
Non-Instructional Staff

Full-time equivalent (FTE) positions as of November 1, 2023

142

Accreditor Approval

^



Site Resources

- About the Data
- **3** Grantee Help
- ♣ Data Download
- API Documentation
- Glossary
- **ESF Contacts**
- About the Data
- **3** Grantee Help
- ♣ Data Download
- API Documentation
- Glossary
- **ESF** Contacts

Website Policies

Looking for U.S. government information and services? **Visit USA.gov**Looking for U.S. government information and services? **Visit USA.gov**

U.S. Department of Education

Contact Us
1-800-USA-LEARN

Contact Us
1-800-USA-LEARN

U.S. Department of Education